





ROYAL-2



EXTRAORDINARY CART

WHAT ARE THE

FEATURES

Pedals

Integrating acceleration, brake and parking together. Braking distance is adjustable.

LAMINATED WINDSHIELD

UNIQUELY RESISTANT TO THE ELEMENTS AND WILL NOT RUST OR CORRODE OVER

LED HEADLIGHTS

HIGH BEAM-LOW BEAM-DAYTIME RUNNING LIGHT-TURN SIGNALS

WHEEL

14" ALLOY WHEEL RIMS WITH COLOR MATCHING

INJECTION MOULDED CANOPY

UNIQUELY RESISTANT TO THE ELEMENTS AND WILL NOT RUST OR CORRODE OVER TIME

AUTOMOTIVE STYLE DASH WITH ROOM FOR MORE ACCESSORIES

STEERING WHEEL

AUTOMOTIVE, MULTIFUNCTIONAL STEERING

USB PORT

USB CHARGERS KEEP YOU CHARGED

DIGITAL SPEEDOMETER

WITH EXCELLENT LED WARNING LIGHTS. GAUGES BATTERY POWER, AND SAVES RIDE TIME AND LENGTH

REAR FLIP SEAT

THE REAR SEAT ALSO FLIPS OUT TO REVEAL A RUGGED BED TEXTURE AND SPACE FOR MOVING YOUR FAVORITE GEAR

UNIQUE STYLE, COMFORT GRIP, AND ENOUGH LEG ROOM TO ENJOY YOUR RIDE AND DRIVING

WIDEST, MOST ERGONOMIC CONTOURED SEAT











FOUR-WHEEL STRUCTURE




Shock absorber

Adopting automobile steering system design,independent suspension system



SMOOTH RIDE

Our new tires are smooth and quiet With a sleeker tread



Suspension system

Independent shock absorber Make people more comfortable



Chassis

High tensile steel welding structure, and anti-rust performance

DETAILS



Dual USB Port

With a dual USB port on your carts, you can provide golfers that added touch of keeping their phones charged



Explicitly Digital SpeedoMeter

With Excellent LED warning lights, Gauges battery power, and Saves ride time and length.



STORAGE COMPARTMENT

dual-sized storage compartment, room for more items like keys and mobile devices.



Front and Rear

1080P resolution front camera Wide-angle front (170°) and rear (130°) camera help eliminate the blind spots of your vision



REAR FLIP SEAT

Room for 2 to enjoy the ride. The rear seat also flips out to reveal a rugged bed texture and space for moving your favorite gear.



CANOPY

Provides protection against the sun and rain. Its color is consistent with the vehicle body.



1-SEAT SLIDE BAR

Move the seats forward or backward.

3-RETATABLE ARMREST

It can rotate in 90 degree and provide an ergonomic support for your cantilever elbows.

2-BACKREST TILT

Adjust the tilt angle of the backrest. (Customized Feature)

4-SAFETY BELT

with three-point safety belts in the front seats and two-point safety belts in the rear seats. (Customized Feature)

CUSTOMIZE



Police Lamp



Music Player



Solar Panels



Battery Tray




6-8-12 Volt batteries




Sunshine Cover

COLOR OPTIONS





LEATHER SEATS COLORS



DIMENSIONS

				Pov	/er						
Motor	Batteries		Charger		roller	Overall Size		Ground Clearance		Tread Distance	
48V/4KW AC system	8v*6 Maintenance Battrey	free 48-	48-volt on-Board Charger		TOYOTA Controller 350 amp		320 mm	110 mm		Front 900 / rear 1000 mm	
Net Weight	Loading	For	Forward speed		Braking dist		dius	Climbing Ability		Maximum Mileage	
560 kg	2 People		25km\h		6 m			30%		100km Per-Charge	
Steering & Suspension											
Steering Self-compensating 'Rack & steering Pinion'			Front Suspension Independent front suspension		Rear Suspension Independent rear suspension			Turning I 2.95 Me			
Brakes											
Brakes Self-Adjusting, Four Wheel dics brake + EMB			Park Bra					Braking Distance Less than 6 Meters			
Body & Tires											
Body and Finish	Tir	Tires		LxWxH		Wheelbase		Ground Clearance		Tread	
Painted TPO	(205x50 -10) Tubeless		2400*1200*1800 mm		12 31:1		110mm		Front 900/Rear1000mm		
Total Vehicle Weight			Frame Type		Floor					Loading	
470 kg		Aluminum			Resin synthesis anti-slip rubber mat			2 Passengers			



Click Down To

